GAS BURNING

DIRECT VENT GAS FIREPLACES



Whether you follow your head or your heart, you'll still end up with a Napoleon[®].

Vittoria GD19	4 - 5
Grandville ⁻ 33 - GD33/34, BGD33/34	6 - 7
Park Avenue - GD82T-PAE	8 - 9
Grandville 36 - GD36, BGD36	10 - 11
Grandville ⁻ 36 CF - BGD36CF	12 - 13
Grandville ⁻ 42 - BGD42	14 - 15
Grandville ⁻ 42 CF - BGD42CF	16 - 17
High Definition 35, 40 & 46 - HD35, HD40, HD46	18 - 19
STARfire 40 - HDX40-1	20 - 21
Grandville ⁻ 40 - BGD40	22 - 23
Ascent Multi-View - HD4	24 - 25
STARfire 70 - GD70	26 - 27
Madison - GD80	28 - 29
High Definition 81 - HD81	30 - 31
Napoleon's Outstanding Features	32 - 33
Options & Accessories	34 - 37
Detailed Specifications & Line Drawings	38 - 43





Why Napoleon®?

Making your life easier... Napoleon' fireplaces are designed to provide you absolute comfort and control at the touch of your fingertips. It's that easy. When you install a Napoleon' direct vent gas fireplace, you can rest assured that you will enjoy a lifetime of instant ambiance with reliable performance year after year.

An investment you can count on... Your new Napoleon fireplace adds value to your home while at the same time giving you uncompromising comfort. Aside from kitchen and bathroom renovations, fireplaces add the highest return on your home investment.

Create your personal design statement... Surround yourself with a home environment that makes you feel good, relaxed and proud to reflect your decorating style. Hundreds of designer options are available to create the exact statement you have been looking for.

Highest efficiencies, maximum comfort... Years of research, design and testing have enhanced optimum performance allowing many Napoleon products to achieve some of the highest heater rated efficiencies on the market. Napoleon continuously surpasses industry standards not only in appearance but in efficiency and performance. See the benefits of Zone Heating on page 32.

Beautiful fires, best flame in the industry... With advanced burner technology and innovative design, Napoleon's flame and exclusive PHAZER' log sets are so realistic it's hard to tell the difference from a real wood burning fire.

No power? No problem!... We all feel vulnerable when the power goes out. Now you can weather out the storm in the comfort of your own home! A Napoleon gas fireplace requires no electricity to light or operate, a built-in millivolt system or electronic ignition with battery back-up ensures reliability even during power failures.

Authorized dealer support network... With over 3,000 reputable authorized dealers across North America, Napoleon works hard to provide professional, consistent training and technical education to support our dedicated team of professionals.

Outstanding reliable warranty... Each and every Napoleon fireplace is designed and manufactured to strict quality testing standards and backed by the President's Limited Lifetime Warranty, guaranteed to give you the solid performance you deserve. Napoleon is registered under the world recognized ISO 9001-2008 quality system.



We are proud to be recognized as one of Canada's Best Managed Companies and are dedicated to providing quality, home comfort products for over 38 years and counting.













Vittoria[™]

Sleek, Tall and Slender

With its sleek, tall, slender design, the Vittoria gas fireplace easily installs into smaller wall applications... perfect for entranceways and corner wall installations. With the choice of a traditional log set and facing kits or a river rock setting and contemporary facing kits, the Vittoria offers two entirely different looks. The Vittoria features Napoleon's exclusive NIGHT LIGHT, electronic ignition with battery back-up and heat radiating ceramic glass. Either choice, traditional or modern, the Vittoria is the perfect fireplace for smaller living spaces.

GD19

Up to 11,500 BTU's 45% flame/heat adjustment (natural gas model only) 21"w \times 34 $\frac{1}{4}$ "h as shown on page 5 Natural gas or propane

For more detailed specifications on this unit, see page 38



Contemporary Facing Kits Two Color Options*



Traditional Facing Kits Two Color Options*



Exclusive NIGHT LIGHT



Ornamental Insets Painted Metallic Black Finish



River Rock Burner Assembly



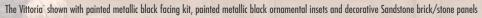
F45 & F60 Remote Controls On/off or Modulating



Vittoria shown with brushed stainless steel contemporary surround and river rock burner













MIRRO-FLAME[®] Porcelain Reflective Radiant Panels



Grandville[™] 33

It's a Small World

The Grandville 33 is one of Napoleon's smallest direct vent gas fireplaces and perfect for rooms with limited space. At only 13" deep, the Grandville 33 can be installed almost anywhere! The Grandville 33 fireplaces features Napoleon's PHAZER log set and glowing embers that are so realistic they look like a real wood fire. The 100% SAFE GUARD gas control system quickly and automatically shuts off the gas for your peace of mind. Easily transform your room into a relaxing, cozy retreat with just the right amount of heat. Available as a top vent (GD/BGD34) or rear vent (GD/BGD33).

GD33/34 BGD33/34 Up to 22,000 BTU's Up to 15,000 BTU's

For more detailed specifications on these units, see page 38





Andirons Painted Black Finish



F45 & F60 Remote Controls On/off or Modulating



Louvers Two Color Options*



Bevelled Trim Kits Two Color Options*



The Grandville 33 shown with painted black bevelled trim kit, painted black louvers and decorative Sandstone brick panels







MIRRO-FLAME[®] Porcelain Reflective Radiant Panels



Park Avenue[™]

European Styling

This tall, dark, handsome fireplace features a unique, clean design with advanced burner technology, creating the most realistic flames in the industry. The Park Avenue deluxe model is offered as a complete package including an exclusive NIGHT LIGHT, heat circulating blower, multi-function remote control (controlling the flame, blower and NIGHT LIGHT") and PHAZERAMIC" advanced flame burner technology. Exclusive designer accessories make the Park Avenue perfect for any room in your home.

GD82T-PAE

Up to 26,000 BTU's 50% flame/heat adjustment 27 1/8"w x 34 3/8"h as shown on page 8 Natural gas or propane

For more detailed specifications on this unit, see page 39



Rectangular Facing Kits Painted Black Finish



Arched Facing Kit Heritage Pattern



Brushed Stainless Steel Surround & Hearth Kit



Exclusive NIGHT LIGHT



Andirons Two Style Options*



Remote Control (Standard)



Shown with painted black rectangular facing kit and sandstone Herringbone panels









Sandstone Herringbone Decorative Brick Panels

MIRRO-FLAME Porcelain Reflective Radiant Panels



Grandville[™] 36

Discover a World of Possibilities

The Grandville 36 gas fireplaces are without a doubt Napoleon's best sellers. These highly efficient gas fireplaces feature Napoleon's 100% SAFE GUARD gas control system that quickly and automatically shuts off the gas for your peace of mind. Napoleon's Grandville" 36 gas fireplaces feature a multitude of designer options offering hundreds of different looks to match any décor. The heat radiating glass, beautiful display of YELLOW DANCING FLAMES® and realistic PHAZER® log set make it the perfect addition for any room in your home.

GD36

Up to 26,000 BTU's

37 1/4"w x 33"h as shown Natural gas or propane

BGD36

Up to 18,000 BTU's

36"w x 32 %"h as shown

Natural gas or propane

For more detailed specifications on these units, see page 39



Louvers Two Color Options*



Bevelled Trim Kits Two Color Options*



Cast Iron Surround Painted Black Finish



Andirons Painted Black Finish



Arched Door Kit Painted Black Finish



Webbed Arched Door Kit Painted Black Finish




Rectangular Door Kit Painted Black Finish



F45 & F60 Remote Controls







The Grandville 36 shown with painted black louvers and Old Town Red decorative brick panels



Decorative Sandstone **Brick Panels**



Sandstone Herringbone
Decorative Brick Panels
Decorative Brick Panels
Decorative Brick Panels
MIRRO-FLAME
Porcelain Reflective
Radiant Panels





River Rock Media Kits Two Color Options*



Grandville[™] 36 CF

Crisp, Contemporary Design

Napoleon's popular 36" fireplace is also available as a clean face unit. The hideaway door allows easy access to the hidden control panel to complement the louver-free view of the firebox. The heat radiating glass, beautiful display of YELLOW DANCING FLAMES*, realistic PHAZER* log set, optional surrounds and decorative panels make it a perfect complement to a crisp, contemporary design. The perfect fireplace for those wanting a traditional look but a clean face contemporary design, the Grandville* 36 CF gives you the best of both worlds.

BGD36CF 17,000 BTU's 40"w x 34"h as shown on page 13 Natural gas or propane

For more detailed specifications on this unit, see page 39



F45 & F60 Remote Controls On/off or Modulating



Satin Chrome Upper Door Trim



Andirons Painted Black Finish



Wave Surround**
Diamond Dust Pewter Finish



Convex Surround**
Two Color Options*



Concave Surround**
Two Color Options*







The Grandville 36 CF shown with MIRRO-FLAME Panels



Decorative Sandstone **Brick Panels**



MIRRO-FLAME Porcelain Reflective Radiant Panels



River Rock Media Kits Two Color Options*




Grandville[™] 42

Impressive View

The Grandville 42 fireplaces feature Napoleon's exclusive PHAZER log set, glowing charcoal ember bed and 100% SAFE GUARD gas control system that quickly and automatically shuts of the gas for your peace of mind. The impressive large viewing area with MIRRO-FLAME Porcelain Reflective Radiant Panels (included with this unit) create four spectacular fires in one and fill the large firebox with an echo of beautiful YELLOW DANCING FLAMES.

BGD42 Up to 28,500 BTU's 42"w x 35 ½"h as shown Natural gas or propane

For more detailed specifications on these units, see page 40












Andirons Painted Black Finish



Louvers Two Color Options*





MIRRO-FLAME^{*} Porcelain Reflective Radiant Panels (Standard)



Grandville[™] 42 CF

Impressive View

Napoleon's Grandville 42 is also available in a clean face (CF) unit featuring Napoleon's exclusive PHAZER log set, glowing charcoal ember bed and 100% SAFE GUARD gas control system that quickly and automatically shuts of the gas for your peace of mind. The impressive large viewing area with MIRRO-FLAME Porcelain Reflective Radiant Panels create four spectacular fires in one and fill the large firebox with an echo of beautiful YELLOW DANCING FLAME allowing you to add a contemporary design to any room in your home.

BGD42CF Up to 24,000 BTU's 46"w x 37"h as shown Natural gas or propane

For more detailed specifications on these units, see page 40






F45 & F60 Remote Controls On/off or Modulating



Andirons Painted Black Finish







MIRRO-FLAME^{*} Porcelain Reflective Radiant Panels (Standard)




High Definition 35, 40 & 46

Experience a New Dimension of Fire and Space

The clean face frame of the High Definition 35, 40 & 46 maximizes the viewing area so the realistic flames and PHAZER° log set are enjoyed to their fullest. Contemporary or traditional decorative accessories are available to complement any décor. These fireplaces are equipped with fuel saving electronic ignition with battery back-up and Napoleon's advanced burner technology. The simple yet sophisticated design of Napoleon's High Definition 35, 40 & 46 fireplaces provide every comfort a homeowner needs to create a relaxing environment. Perfect for any room in your home.

HD35 HD40 HD46 Up to 25,000 BTU's Up to 27,000 BTU's Up to 30,000 BTU's 43% flame/heat adjustment 43% flame/heat adjustment 43% flame/heat adjustment $40 \frac{1}{4}$ "w x $33 \frac{3}{16}$ "h as shown 46 1/4"w x 33 3/4"h as shown $35 \frac{1}{4}$ "w x $33 \frac{3}{4}$ "h as shown Natural gas or propane Natural gas or propane Natural gas or propane

For more detailed specifications on these units, see page 40 & 41







F45 & F60 Remote Controls On/off or Modulating





Four-Sided Frames Two Color Options*



River Rock Media Tray with Satin Chrome Decorative Fender



Andirons Painted Black Finish









The High Definition 46 shown with painted black andirons and MIRRO-FLAME Panels



Decorative Sandstone Brick Panels



MIRRO-FLAME
Porcelain Reflective
Radiant Panels



River Rock Media Kits Two Color Options*



STARfire[™] 40

Inspired Design

Created with Napoleon's state-of-the-art gas fireplace technology, the STARfire 40 offers the ultimate in performance and design. The clean face front allows a full view of the impressive 40" wide firebox with your choice of either fine detailed PHAZER® logs and charcoal embers or a river rock ember bed. The STARfire 40 comes complete with a modulating remote (controls heat, optional blower, exclusive NIGHT LIGHT), fuel saving electronic ignition with battery back-up and built-in flame/heat control making the STARfire 40 a perfect investment for your lifestyle and your home.

HDX40-1 Up to 40,000 BTU's 54% flame/heat adjustment $40 \frac{1}{4}$ "w x 41"h as shown Natural gas or propane

For more detailed specifications on this unit, see page 41



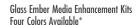








Remote Control (Standard)





Four-Sided Frames Two Color Options*



Premium Scalloped Wrought Iron Face Trim and Door



Exclusive NIGHT LIGHT



Andirons Painted Black Finish



The STARfire 40 shown with MIRRO-FLAME Panels







Decorative Sandstone **Brick Panels**







Mayan Desert Newport Deluxe MIRRO-FLAME Sandstone Brick Panels Decorative Brick Panels Porcelain Reflective Radiant Panels



River Rock Media Kits Two Color Options*



Grandville[™] 40

Discover a World of Possibilities

The Grandville 40 Multi-View fireplaces are perfect for adding a focal point to the corner of any room. Two corner models are available to suit any possibility; a left corner and a right corner. Napoleon's PHAZER® log set and YELLOW DANCING FLAMES° are so realistic it's hard to tell the difference from a real wood burning fire. Design an attractive corner in any room of your home with a Napoleon® BGD40.

BGD40 - Corner Models Up to 30,000 BTU's 36"w x 32 ½"h as shown Natural gas or propane

For more detailed specifications on these units, see page 41

Options & Accessories







Louvers

Painted Black Finish





F45 & F60 Remote Controls On/off or Modulating





Decorative Sandstone Brick Panels (Standard)



Ascent Multi-View 40 & 40 FC

Exceptional Focal Point

Napoleon's Ascent" Multi-View 40 & 40 FC is available as a See Thru or a threesided Peninsula and features various firebox/burner configurations including a log burner (HD4ST/HD4P), a linear topaz glass burner (HD4STG/HD4PG) or a designer fire cradle (FC) complete with exclusive topaz glass (HD4STFC/ HD4PFC). With a massive 2,485 square inch viewing area, multiple firebox configurations, electronic ignition with battery back-up, optional zen modern door kits, contemporary rectangular door kits, media kits and decorative panels the HD4 will match any room in your home.

HD4ST / HD4STG / HD4STFC

Up to 30,000 BTU's

38 1/4"w x 30 1/4"h as shown Natural gas or propane

HD4P / HD4PG / HD4PFC Up to 30,000 BTU's

38 1/8"w x 32 3/4"h as shown

Natural gas or propane

For more detailed specifications on these units, see page 42

Options & Accessories



Four Colors Available*











Designer Fire Art

Nickel Stix





The Ascent Multi-View 40 shown with glass burner and seven piece trim kit

F45 & F60 Remote Controls On/off or Modulatina





Glass Ember Media Enhancement Kits

Zen Modern Door Kit Two Color Options*



Contemporary Rectangular Front Two Color Options*



Three Piece Trim Kit Painted Black Finish



Seven Piece Trim Kit Painted Black Finish



One Piece Surround Textured Black Finish





The Ascent Multi-View 40 FC shown with fire cradle and standard topaz glass embers



The Ascent Multi-View 40 shown in non-combustible facing material with log burner and optional Newport decorative brick panels



Newport⁻ Deluxe Decorative Brick Panels



MIRRO-FLAME Porcelain Reflective Radiant Panels



Glass Ember Media Kits



Blue, Amber, Black, Red, Clear, Topaz (Standard with HD4PG / HD4STG / HD4PFC / HD4STFC)













STARfire[™] 70

One of a Kind

The STARfire" 70 offers you a wide range of heat output and control with a remarkable 50% flame/heat adjustment. The PHAZERAMIC advanced burner technology with glowing ember bed produces stunning YELLOW DANCING FLAMES°. With a large viewing area, realistic PHAZER° log set that's rich in color and detail and Napoleon's exclusive NIGHT LIGHT" the STARfire" 70 is a one of a kind fireplace that you will be proud to show to family and friends! The perfect fit for great rooms and large family rooms.

GD70

Up to 35,000 BTU's 50% flame/heat adjustment 37 %"w x 36"h as shown Natural gas or propane

For more detailed specifications on this unit, see page 42

Ornamental Insets Two Color Options*



Faceplate/Door Kit with Upper & Lower Louvers



Louvers Painted Black Finish



Decorative Faceplate Three Color Options*



Andirons Painted Black Finish



Premium Scalloped Steel Faceplate and Door



F45 & F60 Remote Controls On/off or Modulating



Exclusive NIGHT LIGHT







The STARfire 70 shown with premium scalloped steel faceplate and door with Old Town Red decorative brick panels



Decorative Sandstone Brick Panels



Sandstone Herringbone Old Town Red Decorative Brick Panels Brick Panels



MIRRO-FLAME^{*} Porcelain Reflective Radiant Panels



$Madison^{\mathsf{T}}$

Old World Charm

The Madison rekindles the romantic era when sitting by the fire melted away the chills of the world outside. An open look of a real wood burning fireplace emerges with all the conveniences of direct vent technology. The Madison comes fully equipped with a multi-function remote control (adjusting flame, heat, blower and exclusive NIGHT LIGHT), elegant solid cast iron andirons and grate, heat circulating blower, safety pull screen and advanced burner technology. All this and the choice of either a wrought iron faceplate or a traditional arched or rectangular door design to complement your decor.

GD80
Up to 43,000 BTU's
50% flame/heat adjustment
37 1/4"w x 30"h as shown on page 26
Natural gas or propane

For more detailed specifications on this unit, see page 43



Rectangular Framing Kit



Arched Framing Kit



Exclusive NIGHT LIGHT



Wrought Iron Faceplate with Operable Doors



Remote Control (Standard)



Andirons (Standard) Painted Black Finish









Brick Panels



MIRRO-FLAME[®] Porcelain Reflective Radiant Panels



High Definition 81

Two Exceptional Views

The first See Thru fireplace in the industry to offer such dynamic choices for firebox design options. The High Definition 81 features Napoleon's exclusive NIGHT LIGHT that radiates a warm glow into the room(s) even when the fireplace is off and a split burner system that produces beautiful YELLOW DANCING FLAMES*. Besides supplying two rooms with exceptional focal points, the High Definition 81 also offers the choice of a traditional PHAZER* log set, a modern CRYSTALINE* ember bed or a glowing river rock setting. One fireplace, two rooms, exceptional views!

HD81

Up to 60,000 BTU's 72% flame/heat adjustment 40 %"w x 34 ¼"h as shown Natural Gas or propane

For more detailed specifications on these units, see page 43

Options & Accessories



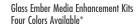














Exclusive NIGHT LIGHT

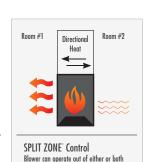


Andirons Painted Black Finish



Remote Control (Standard)

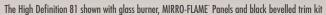




sides, fully adjustable for directing air flow in whichever room you prefer extra heat.









The High Definition 81 shown with log burner, decorative Sandstone brick panels and black bevelled trim kit



Decorative Sandstone **Brick Panels**



MIRRO-FLAME Porcelain Reflective Radiant Panels



Glass Ember Media Kits Blue, Amber, Black, Red, Clear, Topaz (Standard)









Outstanding Features

of Napoleon's Advanced Technology











Advanced Burner Technology

Napoleon's sophisticated burner system offers superior flame technology. Strategically placed burner ports create the most realistic YELLOW DANCING FLAMES* in the industry.

Finely Tuned Precision Valves

Surrounded with a protective cast aluminum jacket, the precision valves allow for ultimate reliability and 100% SAFE GUARD gas control system.

Minimum 30% savings on heating costs with Zone Heating

Zone Heating means you are heating the rooms that you use the most with an alternate heat source, like a Napoleon* heater rated gas fireplace. Zone Heating is the obvious solution for families concerned about rising fuel costs.

Outstanding Craftsmanship

Fine details are designed in every aspect of Napoleon[®] fireplaces... individually handcrafted with pride of excellence to last a lifetime.

Solid Hinged Doors & Safety Screens

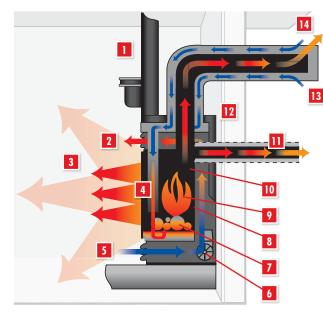
Manufactured with heavy gauge steel, the doors are conveniently hinged on most models for easy opening access. Safety screens are available to protect against inadvertent contact with glass, glass and unit temperature can get very hot.

Outstanding Features

of Napoleon's Direct Vent Technology

Direct Vent System

- 1. Zero clearance to combustible framing*
- 2. Forced convection heated room air
- 3. Radiant heat
- High Heat Ceramic or Tempered Glass increases the radiant heat that is dispersed throughout the room. Save up to 30% on energy costs with radiant heat and Zone Heating
- Cool room air is naturally drawn through the lower opening, circulates around the firebox, and expels into the living space as warm air
- 6. Optional air circulating variable speed blower with high temperature bearings increases efficient heating
- 7. Advanced ceramic burner system (selected models)
- MIRRO-FLAME^{*} Porcelain Reflective
 Radiant Panels further increase radiant
 heat (optional on most models)
- Advanced burner technology produces the most realistic flames in the industry
- 10. Sealed combustion chamber
- 11. Optional rear exhaust (selected models)



- 12. Efficient heat exchange system
- 13. Combustion air inlet
- 14. Flue gas outlet

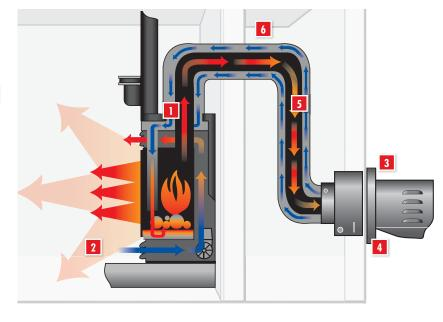
With over 35 years of research and development, Napoleon has perfected direct vent technology to offer you a fireplace, stove or insert that easily fits into your lifestyle.

With Napoleon's direct vent technology, you can design and install your fireplace in unique locations where it wasn't possible before with traditional masonry fireplaces. Even your basement can be transformed into a warm, inviting oasis for your family and friends to enjoy.

Whether you are renovating, building or replacing an inefficient fireplace product, Napoleon helps guide you in the right direction to find the product that's right for you and your home. Napoleon Fireplaces are a smart investment that will bring many years of affordable luxury to you and your family.

*See installation manual for details

Direct Vent Power Venting System



- Suitable for exhaust products with various vent diameters
- Installation friendly maintenance free durable construction
- Blower mounted outside at terminal with WHISPER QUIET operation inside
- Terminates above or below the fireplace to allow more freedom and versatility for direct vent installations
- 5. No hoses to terminal
- 6. Ability to "snake" either up, down or around objects (ie; behind stairways)

Napoleon's power venting system allows more freedom and versatility for direct vent installations. The option of having the termination above or below the fireplace, along with the ability to "snake" either up or down, allows installation when the desired fireplace location is a great distance away from an outside wall. The blower that pulls the burned gases from the fireplace is mounted outside at the terminal which provides WHISPER QUIET operation inside the home.

Available for Select Models

Decorative Panels



Decorative Sandstone Brick



Mayan Desert Sandstone Brick



Old Town Red Brick



Newport Deluxe Brick



Sandstone Decorative Brick/Stone





MIRRO-FLAME Porcelain Reflective Radiant Panels

Andirons

Designed to simply stand in front of the logs and give the optimum traditional masonry look and feel. They fit directly in a bay window, bay front kit or rest inside the firebox.



Burner Options







Napoleon's HD81, GD19 and HD4's offer different burner options to allow you to choose the burner configuration that best suits your home. See Options, Features & Accessories on page 37 for more information.

Media Enhancement Kits





River Rock Media Switch out existing logs to a more contemporary setting with the optional river rock media kit. Available in grey or multi-colored finishes.



Media Tray River Rock Media Tray with Satin Chrome decorative fender



Amber



Black







Clear



Topaz

Glass Media

Media enhancement kits of colored glass are designed for random placement within the firebox as an addition to the ember bed.

Louvers



Brushed Stainless Steel Finish



Painted Black Finish

Ornamental Insets



Brushed Stainless Steel Finish



Painted Black Finish



Painted Metallic Black Finish Available for GD19 only



Brushed Stainless Steel Finish





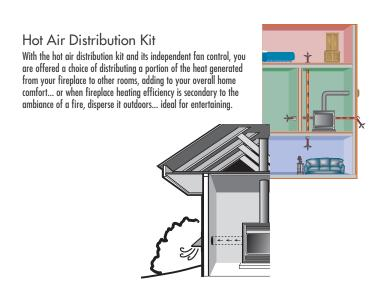
Country Crane & Hearth Pot Designed specifically for the BGD90




Cast Iron Surrounds Available for the BGD36 & GD36.



Painted Black Finish





Exclusive NIGHT LIGHT

The exclusive NIGHT LIGHT illuminates the whole decorative firebox, including the logs, even when the fireplace is turned off.



Convenient Remote Controls

Napoleon's remotes with digital read out and modulating control give you the comfort level you need at the touch of a button.



Mantel Collection

Napoleon's Mantel Collection presents our full line of mantels for any lifestyle, décor or setting. The Signature Series Collection combine centuries old craftsmanship with contemporary finishing and production techniques creating a one-of-a-kind masterpiece.



WHISPER QUIET

Heat Circulating Blower System

The extreme heat resistant "H" class bearings featured in Napoleon's superior heat circulating blower, create a lasting "whole home" comfort with adjustable high & low speeds.



Thermostat For Hot Air Distribution Kit

Optional thermostatic control maintains adjacent room temperature for even greater convenience.



Superior Heat Resistant Glass

Ceramic and tempered glass are made to withstand high temperatures, allowing maximum radiant heat, performance and safety.

Decorative Door Kits



Arched Door Available in Painted Black finish



Webbed Arched Door Available in Painted Black finish



GD70 Decorative Faceplate and Doors Available in Painted Black (shown). Hammertone Pewter or Hammertone Copper finishes



Rectangular Door Available in Painted Black (shown) finish



HD4ST Zen Door Available in Textured Black and Gun Metal Grey (shown) finishes



GD80 Wrought Iron Faceplate & Doors Hand-forged iron - solid handcrafted wrought iron faceplate complete with double arched doors

Decorative Frames & Fronts



GD19 Traditional Facing Kit Available in Painted Metallic Black or Hammertone Pewter (shown) finishes



GD19 Contemporary Front Available in Brushed Stainless Steel (shown) or Painted Metallic Black finishes



GD82T-PAE Rectangular Facing Kit Available in Painted Black finish



GD82T-PAE Arched Facing Kit Heritage Pattern Painted Black finish





Wave, Convex & Concave Surrounds Available in Diamond Dust Pewter and Brown (concave & convex) finishes Wave/Convex/Concave surrounds come with top and hearth satin chrome trim (matching upper trim also available)



GD82T-PAE Brushed Stainless Steel Surround & Hearth



HD4ST Contemporary Rectangular Front Available in Gloss Black (shown) and Gun Metal Grey finishes



Premium Scalloped Frame & Door Available for HDX40-1 and GD70 fireplaces



Four-Sided Frames Available Diamond Dust Pewter (shown) or Painted Black finishes



GD70 Faceplate/Door Kit Designed for marble/tile backing or flush wall installation. Available in Painted Black finish

Available Color Options



Painted Metallic **Black Finish**



Painted



Gloss Black Finish



Brushed Stainless Steel Finish



Gun Metal Grey Finish



Hammertone Copper Finish

Textured Black Finish



Diamond Dust Pewter Finish

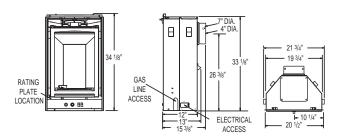


Hammertone Pewter Finish

	6019	6033	BGD33	6034	BGD34	GD82T-PAE	9209	BGD36	BGD36CF	BGD42	BGD42CF	HD35	HD40	HD46	HDX40-1	BGD40	HD4 (ST)	HD4 (P)	0209	0809	HD81
Louvers (brushed stainless steel and painted black finishes)	-	0	0	0	0		0	0		0	-	-			-	0	-		0		-
Ornamental Insets	0*	0	0	0	0	-	0	0	-	0	-	-	-	-	-	0	-	-	0	-	-
3" Trim (brushed stainless steel and textured painted black finishes)	-	0	0	0	0	-	0	0	-	-	-	0	0	0	0	-	-	-	0	-	0
6" Trim (brushed stainless steel and textured painted black finishes)	-	-	-	-	-	-	0	0	-	-	-	-	-	-	-	0	-	-	0	-	-
Faceplate Kits	0	-	-	-	-	0	-	-	-	-	-	0	0	0	0	-	-	-	0	-	-
Safety Screen	-	-	-	-	-	-	0	0	0	0	0	-	-	-	-	0	0	0	-	S	-
Decorative Door Kits	-	-	-	-	-	-	0	0	-	-	-	0	0	0	0	0	-	-	0	0	-
Northern Decorative Door Kits	-	-	-	-	-	-	0	0	-	-	-	-	-	-	-	0	-	-	-	-	-
Cast Iron Surround Kit (painted black finishes)	-	-	-	-	-	-	0	0	-	-	-	-	-	-		-	-	-	-	-	-
Clean Face Surround (concave, convex and wave)	-	-	-	-	-	-	-	-	0	-	-	-	-	-	-	-	-	-	-	-	-
Four-Sided Surrounds	-	-	-	-	-	-	-	-	0	-	-	0	0	0	0	-	-	-	-	-	-
Zen Modern Door Kit with Operable Doors (textured painted black and gun metal grey finishes)	-	-	-	-	-	-	-	-	-	-	-	-	-	-	-	-	0	0	-	-	-
Contemporary Rectangular Front (gloss black and gun metal grey finishes)	-	-	-	-	-	-	-	-	-	-	-	-	-	-		-	0	0	-	-	-
MIRRO-FLAME" Porcelain Reflective Radiant Panels	0	0	0	0	0	0	0	0	0	S	S	0	0	0	0	-	0	0	0	0	0
Old Town Red [®] Brick Panels	-	-	-	-	-	-	0	-	-	-	-	-	-	-		-	-	-	0	0	-
Sandstone Herringbone Brick Panels	-	-	-	-	-	0	0	-	-	-	-	-	-	-	-	-	-	-	0	0	-
Sandstone Decorative Brick Panels	-	0	-	0	-	-	0	-	0	-	-	0	0	0	0	S	-	-	0	0	0
Sandstone Decorative Brick / Stone Panels	0	-	-	-	-	-	-	-	-	-	-	-	-	-	-	-	-	-	-	-	-
Mayan Desert [*] Decorative Brick Panels	-	-	-	-	-	-	-	-	-	-	-	-	-	-	0	-	-		-	-	-
Newport Deluxe Decorative Brick Panels	-	-	-	-	-	-	-	-	-	-	-	-	-	-	0	-	0	0	-	-	-
Traditional Andirons (painted black finishes)	-	0	0	0	0	0	0	0	0	0	0	0	0	0	0	0	-	-	0	S	0
River Rock Media Kit (grey or multi-colored finishes)	0	-	-	-	-	-	0	0	0	-	-	0	0	0	0	-	00	00	-	-	0
Glass Ember Media Kit (blue, amber, black, red and clear)	-	-	-	-	-	-	-	-	-	-	-	0	0	0	0	-	00	00	-	-	0
Designer Fire Art - Nickel Stix	-	-	-	-	-	-	-	-	-	-	-	-	-	-	-	-	0	0	-	-	-
Exclusive NIGHT LIGHT	S	-	-	-	-	S	-	-	-	-	-	-	-	-	S	-	-	-	S	S	S
Heat Circulating Blower Kit	0	0	0	0	0	S	0	0	0	0	0	0	0	0	0	0	-	-	0	S	0
Hot Air Distribution Kit/Exhaust Kit	-	0	0	0	0	0	0	0	0	0	0	0	0	0	0	-	-	-	0	0	-
Wall Mount Digital Switch	0	0	0	0	0	0	0	0	0	0	0	0	0	0	0	0	-	-	0	-	-
On/off or Modulating Remote with Digital Screen	0	0	0	0	0	-	0	0	0	0	0	0	0	0	0	0	0	0	0	-	-
Standard Modulating Remote - Controls flame and blower	-	-	-	-	-	S	-	-	-	-	-	-	-	-	S	-	-	-	-	S	S
Modulating Valve Regulator with Remote Control	-	-	-	-	-	-		-	-	-	-	-	-	-	-	-	0	0	-	-	-
Electronic Ignition	S	0	0	0	0	S	0	0	0	0	0	S	S	S	S	S	S	S	0	S	S

Vittoria[®]

Shown on pages 4 & 5

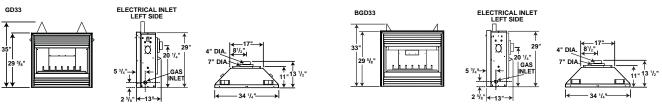


М	odel	BTU's (Input)	Venting	He	ight	Front	Width	De	pth	Glass Type	Glas	s Size	Glass Area (sq. in.)		Efficiencies		Blower	Mobile Home Certified	Electronic Ignition
		Natural Gas	Propane		Actual	Framing	Actual	Framing	Actual	Framing	.,,,,	Height	Width	(-4)	EnerGuide	AFUE	Steady State			·9
G	D19	11,500	11,000	Top/Rear	34 1/8"	34 3/8"	21 3/4"	22 1/4"	13"	13 1/4"	Ceramic	24"	16 5/8"	399	55.9%	-	75%	Optional	Yes	Yes

Certified under Canadian and American National Standards. This product has a design registration. Wolf Steel Ltd 🗓

Grandville 33

Shown on pages 6 & 7

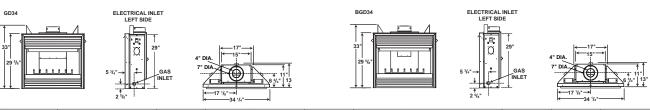


Model	BTU's ((Input)	Venting	He	ight	Front	Width	De	pth	Glass Type	Glass	s Size	Glass Area (sg. in.)		Efficiencies		Blower	Mobile Home Certified	Electronic Ignition
	Natural Gas	Propane		Actual	Framing	Actual	Framing	Actual	Framing	1700	Height	Width	(54. 111.7	EnerGuide	AFUE	Steady State		Common	igillion
GD33	22,000	22,000	Rear	35"	35 1/4"	34 1/4"	34 3/4"	13"	13 1/4"	Ceramic	15 5/8"	30 1/8"	470	64.6%	63%	79.4%	Optional	Yes	Optional
BGD33	15,000	15,000	Rear	33"	33 1/4"	34 1/4"	34 3/4"	13"	13 1/4"	Tempered	15 5/8"	30 1/8"	470	59.1%	-	71%	Optional	Yes	Optional

Certified under Canadian and American National Standards.

Grandville[™] 33

Shown on pages 6 & 7

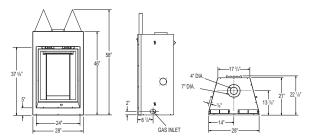


Model	BTU's ((Input)	Venting	Hei	ight	Front	Width	De	pth	Glass Type	Glass	s Size	Glass Area (sq. in.)		Efficiencies		Blower	Mobile Home Certified	Electronic Ignition
	Natural Gas	Propane		Actual	Framing	Actual	Framing	Actual	Framing	1700	Height	Width	(54. 111.)	EnerGuide	AFUE	Steady State		Cormina	igillion
GD34	22,000	22,000	Тор	33"	33 1/4"	34 1/4"	34 3/4"	13"	13 1/4"	Ceramic	15 5/8"	30 1/8"	470	54%	-	81.3%	Optional	Yes	Optional
BGD34	15,000	15,000	Тор	33"	33 1/4"	34 1/4"	34 3/4"	13"	13 1/4"	Tempered	15 5/8"	30 1/8"	470	53.6%	-	78%	Optional	Yes	Optional

Certified under Canadian and American National Standards. GD34 requires non-combustible material (see installation manual)

Park Avenue

Shown on pages 8 & 9

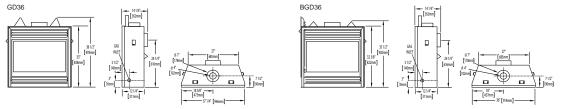


Model	BTU's	(Input)	Venting	Hei	ight	Front	Width	De	pth	Glass Type	Glass	s Size	Glass Area (sq. in.)		Efficiencies		Blower	Mobile Home Certified	Electronic Ignition
	Natural Gas	Propane		Actual	Framing	Actual	Framing	Actual	Framing	.,,,,	Height	Width	(54))	EnerGuide	AFUE	Steady State			·9·····
GD82T-PAE	26,000	26,000	Тор	58"	58 1/4"	28"	29"	22 1/8"	22 1/2"	Ceramic	29"	22"	638	54.4%	56%	62%	Standard	Yes	Yes

Certified under Canadian and American National Standards.

Grandville 36

Shown on pages 10 & 11

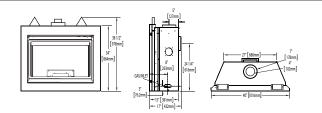


Model	BTU's ((Input)	Venting	Hei	ight	Front	Width	De	pth	Glass Type	Glass	s Size	Glass Area (sq. in.)		Efficiencies		Blower	Mobile Home Certified	Electronic Ignition
	Natural Gas	Propane		Actual	Framing	Actual	Framing	Actual	Framing	1700	Height	Width	(54. 111.)	EnerGuide	AFUE	Steady State		Commod	igillion
GD36	26,000	26,000	Top/Rear	38 1/2"	38 3/4"	37 1/4"	37 3/4"	14 1/4"	14 1/2"	Ceramic	19"	31 1/4"	594	66.4%	65%	86%	Optional	Yes	Optional
BGD36	18,000	17,000	Top/Rear	35 1/2"	35 3/4"	36"	36 1/2"	14 1/4"	14 1/2"	Tempered	19"	31 1/4"	594	59.4%	53%	59%	Optional	Yes	Optional

Certified under Canadian and American National Standards.

Grandville 36 CF

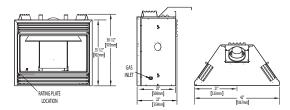
Shown on pages 12 & 13



Model	BTU's (Input)	Venting	He	ight	Front	Width	De	epth	Glass Type	Glas	Size	Glass Area (sq. in.)		Efficiencies		Blower	Mobile Home Certified	Electronic Ignition
	Natural Gas	Propane		Actual	Framing	Actual	Framing	Actual	Framing	1700	Height	Width	(34. 111.)	EnerGuide	AFUE	Steady State		Cormiou	igillion
BGD36CF	17,000	17,000	Top/Rear	38 1/2"	38 3/4"	40"	40 1/2"	17"	17 1/4"	Tempered	19"	31 1/4"	594	59.4%	53%	64%	Optional	Yes	Optional

Grandville 42

Shown on pages 14 & 15

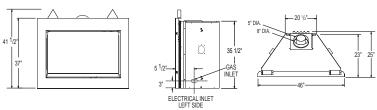


Model	BTU's	(Input)	Venting	Hei	ight	Front	Width	De	pth	Glass Type	Glass	Size	Glass Area (sq. in.)		Efficiencies		Blower	Mobile Home Certified	Electronic Ignition
	Natural Gas	Propane		Actual	Framing	Actual	Framing	Actual	Framing	1700	Height	Width	(34. 111.)	EnerGuide	AFUE	Steady State		Commod	igililon
BGD42	28,500	24,000	45°	38 1/2"	38 3/4"	42"	42 1/2"	22"	22 1/4"	Tempered	21 1/4"	37 3/4"	802	57.6%	-	69%	Optional	Yes	Optional

Certified under Canadian and American National Standards.

Grandville 42 CF

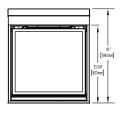
Shown on pages 14 & 15



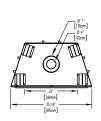
Model	BTU's (Input)	Venting	Hei	ght	Front	Width	De	pth	Glass Type	Glass	Size	Glass Area (sq. in.)		Efficiencies		Blower	Mobile Home Certified	Electronic Ignition
	Natural Gas	Propane		Actual	Framing	Actual	Framing	Actual	Framing	1700	Height	Width	(34. 111.)	EnerGuide	AFUE	Steady State		commod	igillion
BGD42CF	24,000	24,000	45°	41 1/2"	41 3/4"	46"	46 1/2"	25"	25 1/4"	Tempered	21 1/4"	37 3/4"	802	54.2%	-	67%	Optional	Yes	Optional

Certified under Canadian and American National Standards.

High Definition 35Shown on pages 16 & 17



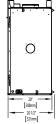


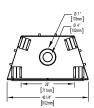


Model	BTU's (Input)	Venting	Не	ight	Front	Width	De	pth	Glass Type	Glass	s Size	Glass Area (sq. in.)		Efficiencies		Blower	Mobile Home Certified	Electronic Ignition
	Natural Gas	Propane		Actual	Framing	Actual	Framing	Actual	Framing	1700	Height	Width	(34. 111.)	EnerGuide	AFUE	Steady State		Cornina	igiiiioii
HD35	25,000	25,000	Тор	41"	41 1/4"	35 1/4"	35 3/4"	20 1/2"	20 3/4"	Tempered	28 1/8"	31 1/4"	879	63.3%	64.4%	82.1%	Optional	Yes	Yes

High Definition 40Shown on pages 16 & 17



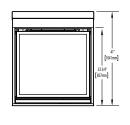




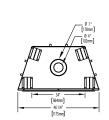
Model	BTU's	(Input)	Venting	Hei	ight	Front	Width	De	pth	Glass Type	Glass	s Size	Glass Area (sg. in.)		Efficiencies		Blower	Mobile Home Certified	Electronic Ignition
	Natural Gas	Propane		Actual	Framing	Actual	Framing	Actual	Framing	1700	Height	Width	(34. 111.)	EnerGuide	AFUE	Steady State		Commod	igillion
HD40	27,000	27,000	Тор	41"	41 1/4"	40 1/4"	40 3/4"	20 1/2"	20 3/4"	Tempered	28"	36"	1008	64.3%	65.6%	76.3%	Optional	Yes	Yes

Certified under Canadian and American National Standards.

High Definition 46Shown on pages 16 & 17





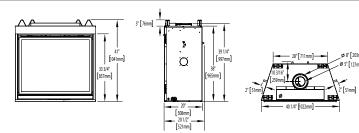


Model	BTU's ((Input)	nput) Venting		Height		Width	De	pth	Glass Type	Glass	Size	Glass Area (sq. in.)		Efficiencies		Blower	Mobile Home Certified	Electronic Ignition
	Natural Gas	Propane		Actual	Framing	Actual	Framing	Actual	Framing	1,700	Height	Width	(34. 111.)	EnerGuide	AFUE	Steady State		cormiou	igillion
HD46	30,000	30,000	Тор	41"	41 1/4"	46 1/4"	46 3/4"	20 1/2"	20 3/4"	Tempered	28"	42"	1176	65.1%	67.7%	79.2%	Optional	Yes	Yes

Certified under Canadian and American National Standards.

STARfire 40

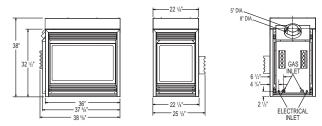
Shown on pages 18 & 19



Mod	del	BTU's (Input)	Venting	Hei	ight	Front	Width	De	pth	Glass Type	Glass	Size	Glass Area (sq. in.)		Efficiencies		Blower	Mobile Home Certified	Electronic Ignition
		Natural Gas	Propane		Actual	Framing	Actual	Framing	Actual	Framing	.,,,,	Height	Width	(34. 111.)	EnerGuide	AFUE	Steady State		Cormitou	igiiiioii
HDX4	40-1	40,000	36,000	Тор	41"	41 1/4"	40 1/4"	40 3/4"	20 1/2"	20 3/4"	Ceramic	28"	36"	1008	56.6%	59.5%	61.5%	Optional	Yes	Yes

Grandville 40

Shown on pages 20 & 21

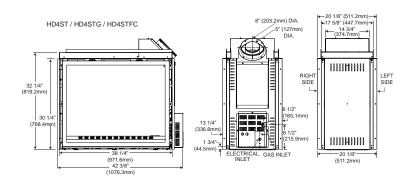


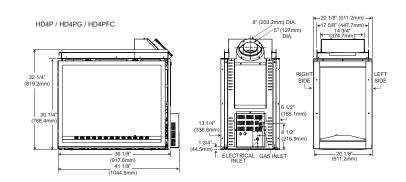
Model	BTU's	BTU's (Input)		Height		Front	Width	De	pth	Glass Type		Glass Size		Glass Area (sq. in.)		Efficiencies		Blower	Mobile Home Certified
	Natural Gas	Propane		Actual	Framing	Actual	Framing	Actual	Framing	.,,,,	Height	Width (End)	Width (Face)		EnerGuide	AFUE	Steady State		cormina
BGD40 Corner Mode	30,000	30,000	45°	38"	38 1/4"	37 5/8"	38 5/8"	25 1/8"	25 1/8"	Tempered	19 3/8"	17 1/8"	31 5/8"	946	66.8%	-	68%	Optional	Yes

Certified under Canadian and American National Standards.

Ascent Multi-View 40 & 40 FC

Shown on pages 22 & 23

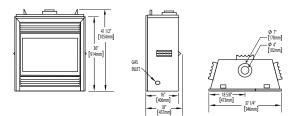




Model	BTU's (Input)	Venting	Hei	ght	Front	Width	De	pth	Glass Type		Glass	s Size		Glass Area (sq. in.)		Efficiencies		Blower	Mobile Home Certified
	Natural Gas	Propane		Actual	Framing	Actual	Framing	Actual	Framing	турс	Height (End)	Height (Face)	Width (End)	Width (Face)	(34. 111.)	EnerGuide	AFUE	Steady State		Commod
HD4ST	30,000	30,000	Top/Rear	32 1/4"	42 1/2"	38 1/4"	40 3/4"	20 1/8"	17 5/8"	Tempered	N/A	28 1/2"	N/A	35 1/2"	2024	67.9%	66.98%	69.3%	No	Yes
HD4STG	30,000	30,000	Top/Rear	32 1/4"	42 1/2"	38 1/4"	40 3/4"	20 1/8"	17 5/8"	Tempered	N/A	28 1/2"	N/A	35 1/2"	2024	67.9%	66.98%	69.3%	No	Yes
HD4P	30,000	30,000	Top/Rear	32 1/4"	42 1/2"	36 1/8"	38 3/8"	20 1/8"	17 5/8"	Tempered	27 1/8"	28 1/2"	17"	35 1/2"	2485	67.9%	66.98%	69.3%	No	Yes
HD4PG	30,000	30,000	Top/Rear	32 1/4"	42 1/2"	36 1/8"	38 3/8"	20 1/8"	17 5/8"	Tempered	27 1/8"	28 1/2"	17"	35 1/2"	2485	67.9%	66.98%	69.3%	No	Yes
HD4STFC	30,000	30,000	Top/Rear	32 1/4"	42 1/2"	38 1/4"	40 3/4"	20 1/8"	17 5/8"	Tempered	N/A	28 1/2"	N/A	35 1/2"	2024	67.9%	66.98%	69.3%	No	Yes
HD4PFC	30,000	30,000	Top/Rear	32 1/4"	42 1/2"	36 1/8"	38 3/8"	20 1/8"	17 5/8"	Tempered	27 1/8"	28 1/2"	17"	35 1/2"	2485	67.9%	66.98%	69.3%	No	Yes

STARfire 70

Shown on pages 24 & 25

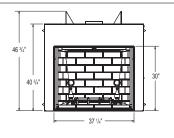


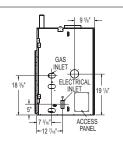
Model	BTU's	BTU's (Input) Venting		Venting Height		Front Width		De	epth	Glass Type	Glas	s Size	Glass Area (sq. in.)		Efficiencies		Blower	Mobile Home Certified	Electronic Ignition
	Natural Gas	Propane		Actual	Framing	Actual	Framing	Actual	Framing	1,700	Height	Width	(34. 111.)	EnerGuide	AFUE	Steady State		Corminu	igillion
GD70	35,000	33,000	Тор	41 1/2"	41 3/4"	37 1/4"	37 3/4"	18"	18 1/4"	Ceramic	23"	31 5/8"	727	53.6%	65%	81%	Standard	Yes	Optional

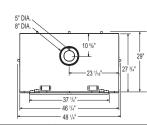
Certified under Canadian and American National Standards.

Madison[®]

Shown on pages 26 & 27



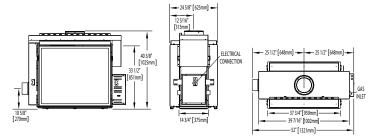




Model	BTU's (BTU's (Input) Ventin		Hei	ight	Front	Width	De	pth	Glass Type	Glass	s Size	Glass Area (sq. in.)		Efficiencies		Blower	Mobile Home Certified	Electronic Ignition
	Natural Gas	Propane		Actual	Framing	Actual	Framing	Actual	Framing	1,750	Height	Width	(54. 111.)	EnerGuide	AFUE	Steady State		Commou	igillion
GD80	43,000	43,000	Тор	46 3/4"	47"	48 1/4"	48 3/4"	29"	29 1/4"	Ceramic	30"	37"	1110	51.4%	-	78%	Standard	Yes	Yes

Certified under Canadian and American National Standards.

High Definition 81 Shown on pages 28 & 29



Model	BTU's ((Input) Venting		Hei	ight	Front	Width	De	pth	Glass Type	Glass	Size	Glass Area (sq. in.)		Efficiencies		Blower	Mobile Home Certified	Electronic Ignition
	Natural Gas	Propane		Actual	Framing	Actual	Framing	Actual	Framing	1,700	Height	Width	(34. 111.)	EnerGuide	AFUE	Steady State		Cormica	igiiiioii
HD81	60,000	50,000	Тор	40 3/8"	49 1/4"	52"	54 3/4"	24 5/8"	23 5/8"	Ceramic	30 3/4"	36 3/4"	2260	65%	68 %	67%	Optional	Yes	Yes



Fireplace Inserts • Charcoal Grills • Gas Fireplaces • Mantels • Wood Stoves Hybrid Furnaces • Electric Fireplaces • Heating & Cooling • Gas Grills



24 Napoleon Road, Barrie, Ontario, Canada L4M 0G8 103 Miller Drive, Crittenden, Kentucky, USA 41030 7200 Trans Canada Highway, Montreal, Quebec, Canada H4T 1A3

Tel: 705-721-1212 Fax: 705-722-6031 napoleonfireplaces.com














Authorized Dealer

Consult your owner's manual for complete installation instructions and proper clearances to combustible materials. Check all local and national building codes and gas regulations. All specifications are subject to change without prior notice due to on-going product improvements. Products may not be exactly as shown. Flame height and activity is influenced by varying vent configurations and may not appear as shown. Napoleon' is a registered trademark of Wolf Steel Ltd. © Wolf Steel Ltd. EnerGuide - A Canadian efficiency standard based on frequent, short start-up and cool-down cycles. All appliances sold in Canada are subject to this EnerGuide rating system. AFUE- A US efficiency standard (Department of Energy) based on extended on/off cycles, more typical of fireplace usage. Steady State - Reflects the highest possible overall heating efficiency. Product images may vary due to safety barrier regulations coming into effect January 2015.